TRENCH DRAIN



CONCRETE: 5000 psi @ 28 days REF: #4 rebar @ 8" o.c. each way in all

OPENINGS: size; type & location as req'd

GRATING: 1-1/4" thick; banded & painted

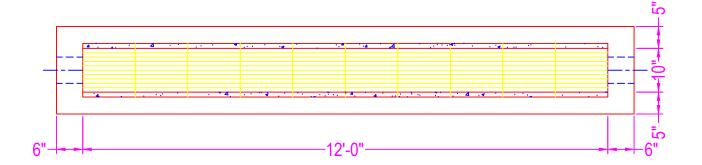
black

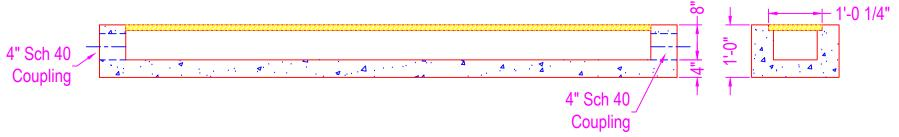
designed for car & light truck

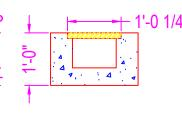
traffic

Please be aware:

drawing depicts ZWV stock trench drain we are able to manufacture to desired spec.







*L*eiser Wilbert VAULT, INC.

750 Howard Street Elmira, NY 14904

Fax: (607) 737-0291 Phone: (607) 733-0568

1-800-472-4335

Title: Stock Trench Drain (13')

Scale: Not To Scale

Drawn By: JPS

Drawing No.: 10201400

Date: 10-20-14